

Air Quality Monitoring: Ozone Attainment Status As of April 20th, 2016

Seminole State College (#C117-1002)		
Fourth Highest 8-Hour Average (Displayed in Parts per Billion)	Date	
56	29-Feb	
60	9-May	
60	4-May	
61	15-Mar	
	Fourth Highest 8-Hour Average (Displayed in Parts per Billion) 56 60 60	

2015 3-Year Attainment Average: 60

2016 Year-to-Date 3-Year Running Average: 59

Lake Isle Estates - Winter Park (#095-2002)		
Fourth Highest 8-Hour Average (Displayed in Parts per Billion)	Date	
57	5-Apr	
59	18-Mar	
63	1-Apr	
63	16-Mar	
	Fourth Highest 8-Hour Average (Displayed in Parts per Billion) 57 59 63	

2015 3-Year Attainment Average: 62

2016 Year-to-Date 3-Year Running Average: 60

-		
Osceola Co. Fire Station - Four Corners (#C097-2002)		
Year	Fourth Highest 8-Hour Average (Displayed in Parts per Billion)	Date
2016	55	4-Apr
2015	61	1-May
2014	64	1-Apr
2013	65	16-Mar

2015 3-Year Attainment Average: 63

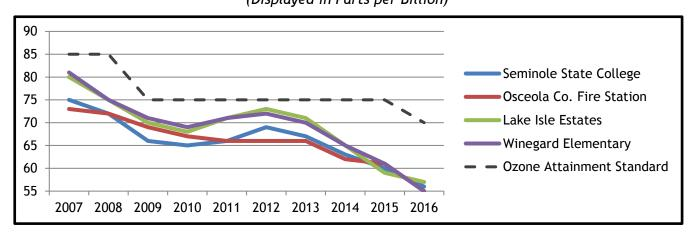
2016 Year-to-Date 3-Year Running Average: 60

Winegard Elementary School (#L095-0008)		
Year	Fourth Highest 8-Hour Average (Displayed in Parts per Billion)	Date
2016	55	8-Apr
2015	61	9-May
2014	62	5-Jun
2013	64	30-Mar

2015 3-Year Attainment Average: 62

2016 Year-to-Date 3-Year Running Average: 59

10-Year Historic Ozone Attainment Status (Displayed in Parts per Billion)





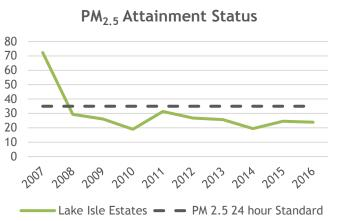
Air Quality Monitoring: Particulate Matter 2.5 Attainment Status As of April 20th, 2016

Lake I	sle Estates - Winter Park (#095	-2002)	
Year	Daily Average PM _{2.5} (micrograms per cubic meter)	Date	8
2016	24	1-Jan	6
2015	25	24-Aug	5
2014	19	13-Dec	
2013	26	11-Aug	4

PM 2.5 24 hour NAAQ Standard 35

98th percentile, 3 year average - 2016 23

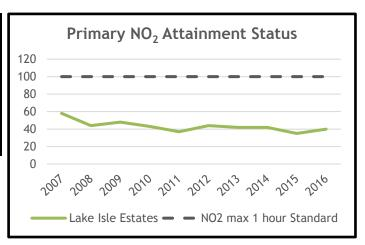
98th percentile, 3 year average - 2015 23



Air Quality Monitoring: Primary NO₂ Attainment Status As of April 20th, 2016

Lake Isle Estates - Winter Park (#095-2002)		
Year	Primary NO ₂ max one hour average (Parts per Billion)	Date
2016	40	11-Feb
2015	35	22-Aug
2014	42	17-Jan
2013	42	25-Jan

NO $_{\rm 2}$ max 1 hour average NAAQ Standard	100
98th percentile, 3 year average - 2016	39
98th percentile, 3 year average - 2015	40



Source: Florida Department of Enviromental Protection



Air Quality Monitoring: Ozone Attainment Status As of May 23rd, 2016

60

Seminole State College (#C117-1002)		
Year	Fourth Highest 8-Hour Average (Displayed in Parts per Billion)	Date
2016	62	11-May
2015	60	9-May
2014	60	4-May
2013	61	15-Mar

2015 3-Year Attainment Average:

2016 Year-to-Date 3-Year Running Average: 61

Lake Isle Estates - Winter Park (#095-2002)		
Year	Fourth Highest 8-Hour Average (Displayed in Parts per Billion)	Date
2016	66	9-May
2015	59	18-Mar
2014	63	1-Apr
2013	63	16-Mar
	2015 3-Year Attainment Average:	62

2015 3-Year Attainment Average:

2016 Year-to-Date 3-Year Running Average: 63

-			
Osceola Co. Fire Station - Four Corners (#C097-2002)			
Year	Fourth Highest 8-Hour Average (Displayed in Parts per Billion)	Date	
2016	60	9-May	
2015	61	1-May	
2014	64	1-Apr	
2013	65	16-Mar	

2015 3-Year Attainment Average: 63

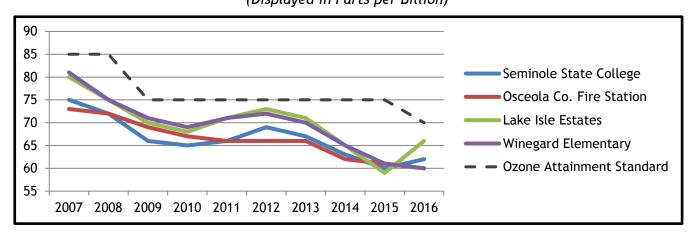
2016 Year-to-Date 3-Year Running Average: 62

Winegard Elementary School (#L095-0008)		
Year	Fourth Highest 8-Hour Average (Displayed in Parts per Billion)	Date
2016	60	26-Apr
2015	61	9-May
2014	62	5-Jun
2013	64	30-Mar

2015 3-Year Attainment Average: 62

2016 Year-to-Date 3-Year Running Average: 61

10-Year Historic Ozone Attainment Status (Displayed in Parts per Billion)






Air Quality Monitoring: Particulate Matter 2.5 Attainment Status As of May 23rd, 2016

Lake I	sle Estates - Winter Park (#095	5-2002)	
Year	Daily Average PM _{2.5} (micrograms per cubic meter)	Date	8 7
2016	24	1-Jan	6
2015	25	24-Aug	5
2014	19	13-Dec	4
2013	26	11-Aug	2
			L '

PM 2.5 24 hour NAAQ Standard 35

98th percentile, 3 year average - 2016 23

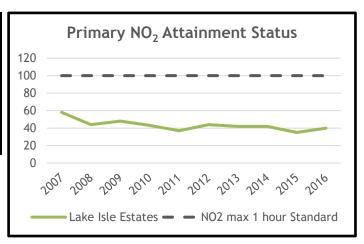
98th percentile, 3 year average - 2015 23



Air Quality Monitoring: Primary NO₂ Attainment Status As of May 23rd, 2016

Lake Isle Estates - Winter Park (#095-2002)		
Year	Primary NO ₂ max one hour average (Parts per Billion)	Date
2016	40	11-Feb
2015	35	22-Aug
2014	42	17-Jan
2013	42	25-Jan

NO $_{\rm 2}$ max 1 hour average NAAQ Standard	100
98th percentile, 3 year average - 2016	39
98th percentile, 3 year average - 2015	40



Source: Florida Department of Enviromental Protection



Air Quality Monitoring: Ozone Attainment Status As of June 27th, 2016

60

Seminole State College (#C117-1002)		
Year	Fourth Highest 8-Hour Average (Displayed in Parts per Billion)	Date
2016	63	10-May
2015	60	9-May
2014	60	4-May
2013	61	15-Mar

2015 3-Year Attainment Average:

2016 Year-to-Date 3-Year Running Average: 61

Lake Isle Estates - Winter Park (#095-2002)		
Year	Fourth Highest 8-Hour Average (Displayed in Parts per Billion)	Date
2016	66	9-May
2015	59	18-Mar
2014	63	1-Apr
2013	63	16-Mar

2015 3-Year Attainment Average: 62

2016 Year-to-Date 3-Year Running Average: 63

Osceola Co. Fire Station - Four Corners (#C097-2002)			
Year	Fourth Highest 8-Hour Average (Displayed in Parts per Billion)	Date	
2016	64	25-May	
2015	61	1-May	
2014	64	1-Apr	
2013	65	16-Mar	

2015 3-Year Attainment Average: 63

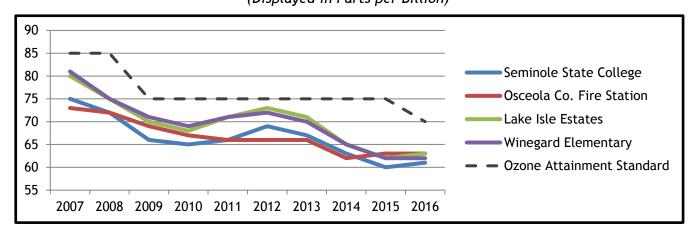
2016 Year-to-Date 3-Year Running Average: 63

Winegard Elementary School (#L095-0008)		
Year	Fourth Highest 8-Hour Average (Displayed in Parts per Billion)	Date
2016	63	9-May
2015	61	9-May
2014	62	5-Jun
2013	64	30-Mar

2015 3-Year Attainment Average: 62

2016 Year-to-Date 3-Year Running Average: 62

10-Year Historic Ozone Attainment Status (Displayed in Parts per Billion)





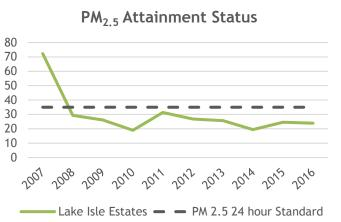
Air Quality Monitoring: Particulate Matter 2.5 Attainment Status As of June 27th, 2016

Lake Isle Estates - Winter Park (#095-2002)			Γ
Year	Daily Average PM _{2.5} (micrograms per cubic meter)	Date	
2016	24	1-Jan	
2015	25	24-Aug	
2014	19	13-Dec	
2013	26	11-Aug	

PM 2.5 24 hour NAAQ Standard 35

98th percentile, 3 year average - 2016 23

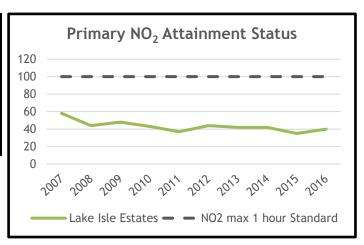
98th percentile, 3 year average - 2015 23



Air Quality Monitoring: Primary NO₂ Attainment Status As of June 27th, 2016

Lake Isle Estates - Winter Park (#095-2002)		
Year	Primary NO ₂ max one hour average (Parts per Billion)	Date
2016	40	11-Feb
2015	35	22-Aug
2014	42	17-Jan
2013	42	25-Jan

NO $_{\rm 2}$ max 1 hour average NAAQ Standard	100
98th percentile, 3 year average - 2016	39
98th percentile, 3 year average - 2015	40



Source: Florida Department of Enviromental Protection



Air Quality Monitoring: Ozone Attainment Status As of August 18th, 2016

60

Seminole State College (#C117-1002)		
Year	Fourth Highest 8-Hour Average (Displayed in Parts per Billion)	Date
2016	63	10-May
2015	60	9-May
2014	60	4-May
2013	61	15-Mar

2015 3-Year Attainment Average:

2016 Year-to-Date 3-Year Running Average: 61

Lake Isle Estates - Winter Park (#095-2002)		
Year	Fourth Highest 8-Hour Average (Displayed in Parts per Billion)	Date
2016	66	9-May
2015	59	18-Mar
2014	63	1-Apr
2013	63	16-Mar

2015 3-Year Attainment Average: 62

2016 Year-to-Date 3-Year Running Average: 63

-		
Osceola Co. Fire Station - Four Corners (#C097-2002)		
Year	Fourth Highest 8-Hour Average (Displayed in Parts per Billion)	Date
2016	64	25-May
2015	61	1-May
2014	64	1-Apr
2013	65	16-Mar

2015 3-Year Attainment Average: 63

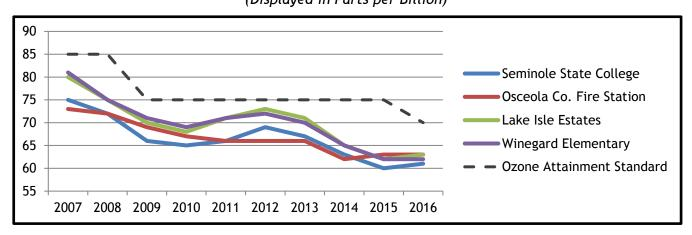
2016 Year-to-Date 3-Year Running Average: 63

Winegard Elementary School (#L095-0008)		
Year	Fourth Highest 8-Hour Average (Displayed in Parts per Billion)	Date
2016	63	9-May
2015	61	9-May
2014	62	5-Jun
2013	64	30-Mar

2015 3-Year Attainment Average: 62

2016 Year-to-Date 3-Year Running Average: 62







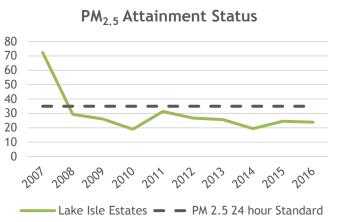
Air Quality Monitoring: Particulate Matter 2.5 Attainment Status As of August 18th, 2016

Lake Isle Estates - Winter Park (#095-2002)			
Year	Daily Average PM _{2.5} (micrograms per cubic meter)	Date	80
2016	21	6-Jun	70 — ⁶
2015	25	24-Aug	50 —
2014	19	13-Dec	40
2013	26	11-Aug	20
			0

PM 2.5 24 hour NAAQ Standard 35

98th percentile, 3 year average - 2016 22


98th percentile, 3 year average - 2015 23



Air Quality Monitoring: Primary NO₂ Attainment Status As of August 18th, 2016

Lake Isle Estates - Winter Park (#095-2002)		
Year	Primary NO ₂ max one hour average (Parts per Billion)	Date
2016	40	11-Feb
2015	35	22-Aug
2014	42	17-Jan
2013	42	25-Jan

NO $_{\rm 2}$ max 1 hour average NAAQ Standard	100
98th percentile, 3 year average - 2016	39
98th percentile, 3 year average - 2015	40



Source: Florida Department of Enviromental Protection



Air Quality Monitoring: Ozone Attainment Status As of September 6th, 2016

60

Seminole State College (#C117-1002)		
Year	Fourth Highest 8-Hour Average (Displayed in Parts per Billion)	Date
2016	63	10-May
2015	60	9-May
2014	60	4-May
2013	61	15-Mar

2015 3-Year Attainment Average:

2016 Year-to-Date 3-Year Running Average: 61

Lake Isle Estates - Winter Park (#095-2002)			
Year	Fourth Highest 8-Hour Average (Displayed in Parts per Billion)	Date	
2016	66	9-May	
2015	59	18-Mar	
2014	63	1-Apr	
2013	63	16-Mar	

2015 3-Year Attainment Average: 62

2016 Year-to-Date 3-Year Running Average: 63

-		
Osceola Co. Fire Station - Four Corners (#C097-2002)		
Year	Fourth Highest 8-Hour Average (Displayed in Parts per Billion)	Date
2016	64	25-May
2015	61	1-May
2014	64	1-Apr
2013	65	16-Mar

2015 3-Year Attainment Average: 63


2016 Year-to-Date 3-Year Running Average: 63

Winegard Elementary School (#L095-0008)		
Year	Fourth Highest 8-Hour Average (Displayed in Parts per Billion)	Date
2016	63	9-May
2015	61	9-May
2014	62	5-Jun
2013	64	30-Mar

2015 3-Year Attainment Average: 62

2016 Year-to-Date 3-Year Running Average: 62

10-Year Historic Ozone Attainment Status (Displayed in Parts per Billion)





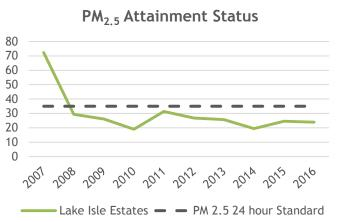
Air Quality Monitoring: Particulate Matter 2.5 Attainment Status As of September 6th, 2016

Lake Isle Estates - Winter Park (#095-2002)		Γ	
Year	Daily Average PM _{2.5} (micrograms per cubic meter)	Date	
2016	24	1-Jan	
2015	25	24-Aug	
2014	19	13-Dec	
2013	26	11-Aug	

PM _{2.5} 24 hour NAAQ Standard 35

98th percentile, 3 year average - 2016 23

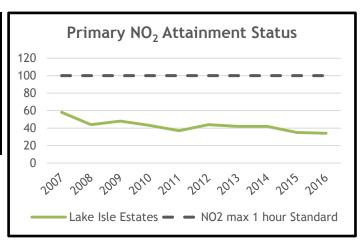
98th percentile, 3 year average - 2015 23



Air Quality Monitoring: Primary NO₂ Attainment Status As of Semptember 6th, 2016

Lake Isle Estates - Winter Park (#095-2002)		
Year	Primary NO ₂ max one hour average (Parts per Billion)	Date
2016	34	20-Jan
2015	35	22-Aug
2014	42	17-Jan
2013	42	25-Jan

NO $_{\rm 2}$ max 1 hour average NAAQ Standard	100
98th percentile, 3 year average - 2016	37
98th percentile, 3 year average - 2015	40



Source: Florida Department of Enviromental Protection